# **5** Simplex

UL, ULC, CSFM Listed; FM Approved; MEA (NYC) Acceptance\*

## **TrueAlert Addressable Notification**

4009 IDNAC Repeater; Power and Distance Extender

#### Features

#### 4009 IDNAC Repeaters provide enhanced power delivery to TrueAlert/TrueAlert ES addressable notification appliances controlled by IDNAC SLCs:

- Output voltage in alarm is maintained by an efficient switching regulator at 29 VDC during both AC input and battery backup conditions allowing strobes to operate at lower current
- With lower current strobes and regulated output voltage, wiring distance can be extended 2 to 3 times that of conventional notification, appliance loading can be increased, or smaller wire gauge can be used, all resulting in *installation savings* with high assurance that appliances that operate during normal system testing will operate during worst case alarm conditions

## 4009 IDNAC Repeaters receive an IDNAC SLC input and provide a repeated 3 A SLC output to extend SLC distance and power:

- Appliance control and address limit remains with the host IDNAC control panel. Repeater status is communicated to the control panel for system diagnostics and also locally indicated
- Repeater output extends supervisory capacity by up to 139 additional unit loads or 3 A
- Input SLC connection can be Class B or Class A
- Repeater output can be a Class A loop or a Class B output with internal connections for up to four (4) T-tapped output branches (Class A output requires 4009-9814 Class A Adapter)
- Operation requires one IDNAC SLC address; Repeaters can be connected as one in series, or up to five (5) in parallel
- · AC power input is 120 VAC or 220-240 VAC, 50/60 Hz, auto-select
- An on-board battery charger is provided with low AC battery disconnect selectable per Repeater (required for ULC listed applications)
- Operation is compatible with TrueAlert ES and TrueAlert addressable notification appliances and accessories
- Available with platinum or red cabinet
- Listed to UL 864 and ULC S527

## Multiple wiring options are available:

- Wiring options include Class B multiple branch (up to 4) output, Class A loop extension, and Class A riser to Class B branches or a Class A loop output
- When the Repeater is part of a Class A loop from the IDNAC SLC source panel, up to twice the distance for the loop is available; (Class A loop repeating requires 4009-9814 Class A Adapter)

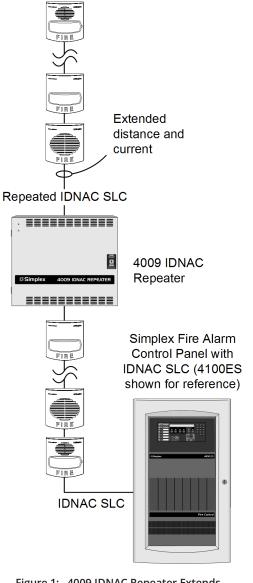


Figure 1: 4009 IDNAC Repeater Extends Distance and Current of IDNAC SLC

#### Class A Adapter 4009-9814:

- Required when extending a Class A loop or to provide a Class A local loop SLC output
- Operation provides short circuit isolation between input and output terminals for improved IDNAC SLC survivability

#### **Built-in battery Charger**

 Power supply charges up to 12.7 Ah batteries for in cabinet mounting and up to 25 Ah batteries with model 4009-9801 external battery cabinet

#### Available auxiliary output:

• A 200 mA, 29 VDC constant auxiliary output is available; operation is maintained during battery backup

\* This product has been approved by the California State Fire Marshal (CSFM) pursuant to Section 13144.1 of the California Health and Safety Code. See CSFM Listing 7165 0026:0378 for allowable values and/or conditions concerning material presented in this document. NYC Fire Dept COA #6151. Additional listings may be applicable; contact your local Simplex product supplier for the latest status. Listings and approvals under Simplex Time Recorder Co. are the property of Tyco Fire Protection Products.

## Introduction

#### **Repeating IDNAC SLCs**

Simplex fire alarm control panels with IDNAC SLC outputs provide individual address and control of TrueAlert and TrueAlert ES addressable notification appliances. When an IDNAC SLC reaches the current limit or the distance limit of the source IDNAC SLC, use of 4009 IDNAC Repeaters extends the IDNAC SLC with an additional 3 A of SLC current and up to 139 unit loads of additional supervisory capacity.

With IDNAC SLCs, a constant 29 VDC source voltage is maintained in alarm, even during battery standby, allowing strobes to operate at higher voltage with lower current and ensuring a consistent current draw and voltage drop margin under both primary power and secondary battery standby. Efficiencies include wiring distances up to 2 to 3 times farther than with conventional notification, or support for more appliances per IDNAC SLC, or use of smaller gauge wiring, or combinations of these benefits, all providing installation and maintenance savings with high assurance that appliances that operate during normal system testing will operate during worst case alarm conditions.

## Description

#### Three wiring configurations

Three wiring configurations are available to provide a variety of system solutions: Class B branch extension, Class A loop extension, and Class A riser to Class B branch extension or Class A loop output.

#### Class B branch input wiring

Class B branch input wiring allows T-tapped connections to up to five (5) parallel connected 4009 IDNAC Repeaters. Each Repeater has on-board output terminal connections for up to four (4) output branch circuits, and additional branch circuits can be externally T-tapped as required. (Refer to Wiring Reference, Class B Input with Class B Branch Circuit Outputs for additional details.)

Class A loop extensions use a single 4009 IDNAC Repeater to extend the current and distance of a single Class A loop allowing the loop distance to be doubled.

The Repeater communicates and repeats bi-directionally allowing Class A loop operation to be maintained in the event of an open circuit. This wiring connection requires use of the 4009-9814 Class A adapter. (Refer to Wiring Reference, Class A Loop Extension for additional details.)

## Class A Riser to Class B Branches or Class A Loops

----

For applications requiring a combination of wiring types, a Class A riser can drive up to five (5) 4009 IDNAC Repeaters with each Repeater capable of driving either single or multiple Class B branch output(s) or a Class A loop output. In this wiring application, the Repeater does not repeat in the Class A riser loop, it is connected as an appliance with Class A in/out wiring. To create a Class A loop output, the Repeater must be equipped with a 4009-9814 Class A Adapter. (Refer to Wiring Reference, Class A Riser Input with Class A Loop and Class B Branch Outputs for additional details.)

## **Product Selection**

#### Table 1: IDNAC Repeater Selection

Model*	Cabinet Color	escription	
4009-9601(BA)	Platinum	4009 IDNAC Repeater with cabinet; provides a single 3 A IDNAC SLC output, 200 mA auxiliary power output,	
4009-9602(BA)	BA) Red and battery charger; 120/240 VAC, 50/60 Hz input, auto-select		
* Model numbers ending with BA suffix are assembled in the USA.			

Table 2: Aftermarket Accessories (installed on-site, select per system requirements)				
Model	Description	Description		
4009-9814	Class A Adapter Module, mounts on re	Class A Adapter Module, mounts on repeater controller board; required for Class A output		
2975-9813	Platinum semi-flush box trim	Platinum semi-flush box trim 1 <sup>7</sup> / <sub>16</sub> " (37 mm) wide, four corners and trim pieces for top, bottom		
2975-9812	Red semi-flush box trim and sides; (will need to be cut to fit 4009 IDNAC F			

#### Table 3: External Accessories (select per system requirements)

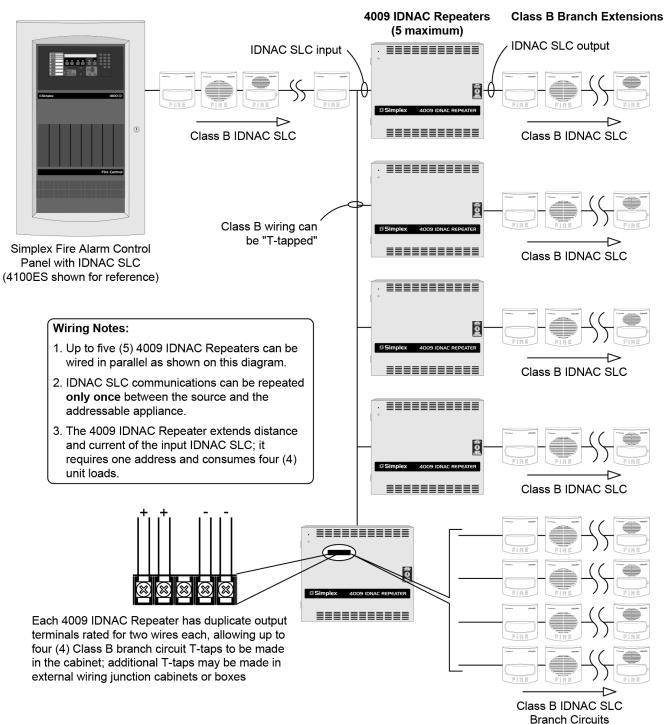
Model	Description	Comments
4905-9929	Remote TrueAlert Communications Isolator	Refer to data sheet <b>\$4905-0001</b> for details
4009-9801	External Battery Cabinet for 25 An batteries	16 ¼" W x 13 ½" H x 5 ¾" D (413 mm x 343 mm x 146 mm); refer to data sheet <i>\$2081-0006</i> for details

#### Table 4: Battery Selection (select battery size per system requirements; two batteries are required for 24 VDC operation)

Model	Description	
2081-9272	6.2 Ah Battery, 12 VDC	
2081-9274	10 Ah Battery, 12 VDC	
2081-9288	12.7 Ah Battery, 12 VDC	
2081-9275	18 Ah Battery, 12 VDC	Paguiras 4000 0801 External Patton (Cabinat
2081-9287	25 Ah Battery, 12 VDC	Requires 4009-9801 External Battery Cabinet

## **Simplex**

4009 IDNAC Repeater; Power and Distance Extender

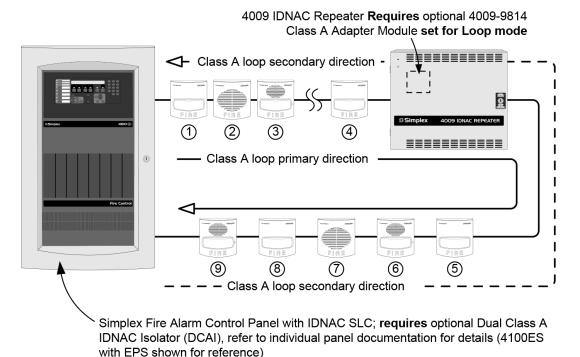


## Wiring Reference, Class B Input with Class B Branch Circuit Outputs



## Wiring Reference, Class A Loop Extension

## Class A IDNAC SLC Loop with 4009 IDNAC Repeater Extending Loop Range and Power



#### Notes:

- 1. Only one 4009 IDNAC Repeater can be wired in a Class A loop. (IDNAC SLC communications can be repeated **only once** between the source and the addressable appliance.)
- 2. The 4009 IDNAC Repeater extends distance and current of the Class A IDNAC SLC loop; it requires one address and consumes four (4) unit loads.
- 3. Under normal operating conditions (no open circuit wiring), appliances 1 through 4 are powered by the Panel Power Supply and appliances 5 through 9 are powered from the 4009 IDNAC Repeater.
- 4. Under open circuit conditions, an open circuit in the panel side of the primary path will result in the Panel Power Supply powering appliances 5 through 9 and the 4009 IDNAC Repeater will receive IDNAC SLC input from the return path and then power appliances 1 through 4, or as many as remain connected.

Figure 3: Wiring Reference



### Wiring Reference, Class A Riser Input with Class A Loop and Class B Branch Outputs

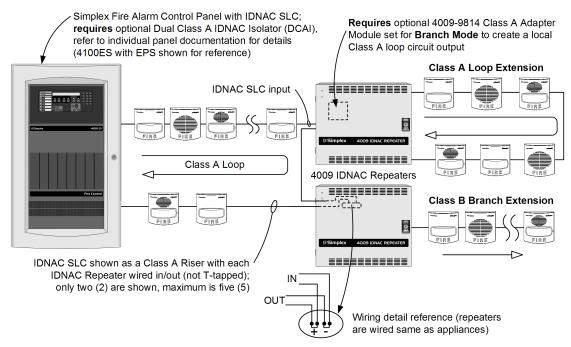
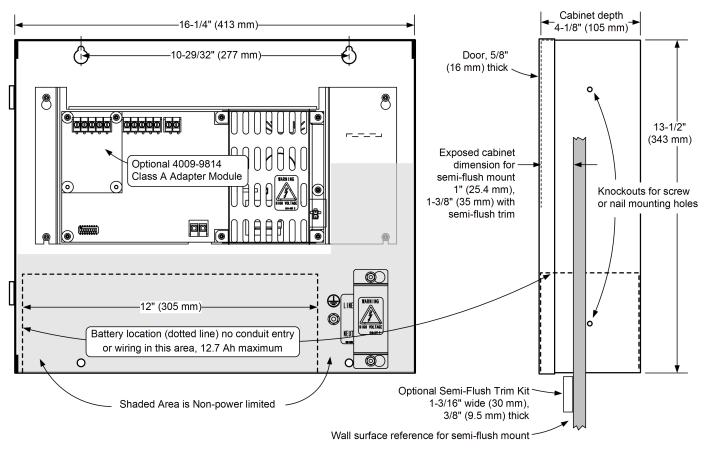


Figure 4: Wiring Reference

## 4009 IDNAC Repeater Mounting and Module Placement Reference







## **4009 IDNAC Repeater Specifications**

#### Table 5: Input Ratings

Specification	Rating	
Voltage Range	120 VAC, 50/60 Hz, or 220/230/240 VAC, 50/60 Hz, +10%, -15%, auto-select	
120 VAC Current	2.5 A	
220/230/240 VAC Current	1.25 A	
	17 VDC minimum	
IDNAC Input Ratings	1 address, 4 unit loads	

#### Table 6: 24 VDC Requirements for Battery Calculations

Specification	Panel	IDNAC Appliances	Auxiliary Load
Standby Currents	70 mA	IU 8 mA each	Output current (voltage is from battery)
Alarm Currents	96 mA	Initratic load (actual alarm current depends on connected and	1.37 x output current (voltage converter is on when in Alarm)

#### **Table 7: Output Ratings**

Specification		Rating	
IDNAC SLC Output		3 A maximum @ 29 VDC for Special Application appliances	
Compatible Special Application		Simplex TrueAlert ES and TrueAlert addressable notification appliances; contact your Simplex product	
Appliances		representative for compatible appliances	
IDNAC Repeater Loading and SLC Address Usage		Each repeater uses four unit loads on the IDNAC channel it receives power from and supports up to 139 additional unit loads. Most appliances are 1 unit load; Multi-Tone appliances are 2 unit loads; Repeaters and Isolators are 4 unit loads. Refer to individual appliance and device specifications for unit load requirements and rated SLC loading specifications.	
		Each repeater uses one IDNAC SLC device address - the IDNAC Repeater does not increase the IDNAC channel device address capacity. Refer to the Host IDNAC SLC specifications for the device address capacity specifications on the IDNAC channel.	
	Current	200 mA maximum	
Auxiliary Output	Voltage	29 VDC nominal with AC present or when Repeater is on battery standby and in Alarm	
	voitage	24 VDC nominal when on battery standby and not in Alarm	

#### Table 8: IDNAC SLC Wiring Specifications (refer to installation instructions for more information)

Specification	Rating
Recommended wire type	UTP, unshielded twisted pair
Maximum wire length allowed with "T-Taps" for class B wiring	10,000 ft (3048 m)
Maximum wire length to any appliance	4000 ft (1219 m)
Wiring Connections	Terminal blocks for 18 to 12 AWG

Table 9: Repeater Status Indicators		
Specification	Rating	
Green AC Power LED	On with AC present, off during brownout or no AC condition	
Red Communications LED (COMM)	Blinks when Repeater is communicating with the host control panel	
Yellow System Status LEDs	4 LEDs provide up to 16 different trouble status indications; an on-board trouble scroll button allows review should multiple troubles occur	

#### Table 10: 4009-9814 Class A Adapter Module Option (required for Class A loop extension or for Class A output)

Specifications	Rating	
	3 A maximum @ 29 VDC for Special Applications appliances	
	Two connections, Port A and Port B, function varies by application (loop extension or local loop), Port A and Port B are isolated from each other	
Status LEDs	Two yellow trouble LED indicators, one for each port	

#### Table 11: Environmental and Technical Publications Reference

Specification		Rating
Operating Temperature		32 °F to 120 °F (0 °C to 49 °C)
Operating Humidity Range		Up to 93% RH at 90 °F (32 °C)
Installation Instructions	4009 IDNAC Repeater	579-1019
	Class A Adapter Module	579-1080

© 2019 Johnson Controls. All rights reserved. All specifications and other information shown were current as of document revision and are subject to change without notice. Additional listings may be applicable, contact your local Simplex® product supplier for the latest status. Listings and approvals under Simplex Time Recorder Co. Simplex, and the product names listed in this material are marks and/or registered marks. Unauthorized use is strictly prohibited. NFPA 72 and National Fire Alarm Code are registered trademarks of the National Fire Protection Association (NFPA).